TOPAZ GLOBAL

TOPAZ GLOBAL PERFORMANCE

ANALYSIS



2024

www.topazglobal.ai



ABOUT US

Topaz Global High Performance Trading Algorithms

Dedicated to advancing the financial landscape through innovative algorithmic solutions, Topaz Global remains at the forefront of trading technology. We create and deploy powerful algorithms that consistently outperform market expectations, transforming how investments grow, no matter the market conditions.

Decades of Expertise in Trading Excellence

MEET OUR EXPERT TEAM

At Topaz Global, our team stands distinguished by over two decades of collective trading experience. We bring a wealth of knowledge and a proven track record in financial markets to the forefront of algorithmic trading. This deeprooted expertise is our foundation for creating innovative algorithms that adapt and excel in everevolving market conditions.

Topaz Global Performance Analysis

Superior Market Strategy with Advanced Algorithms





Peak Performance

Top-tier results with no upfront fees. Profit-driven technology alignment.



Auto Low-Risk Trading

Automatically minimizes risks with built-in safety protocols.



Superior Market Strategy with Advanced Algorithms

At Topaz Global, we leverage cutting-edge trading algorithms to secure superior returns, navigating the intricacies of the market with unparalleled accuracy. Join our revolution in automated trading.

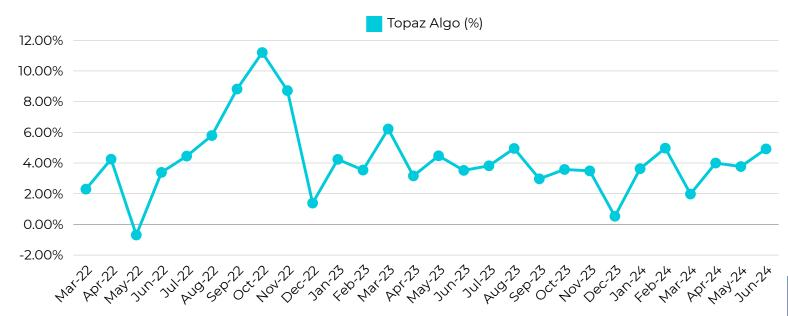
Topaz Global Strategy

*Data accurate up to May 30th, 2024. Past performance is not an indicator of future performance.

Reference Values

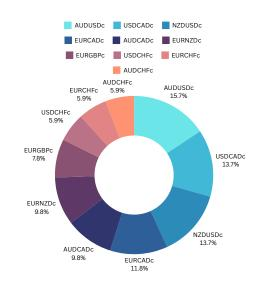
Performance Fee 25 % High-watermark YES **Subscription Fee** N/A **Redemption Fee** N/A

Monthly Performance Since Inception



Strategy at a Glance

INVESTMENT TYPE	Algo/Day trade/Technical
PERCENTAGE POSITIVE MONTHS	96.30%
BEST MONTH	11.20%
AVERAGE MONTHLY RETURN	4.01%
TOTAL RETURN COMPOUNDED SINCE INCEPTION (MAR-22)	208.75%
SHARPE RATIO	1.248
COMPOUND ANNUAL GROWTH RATE (CAGR)	52.70%



THE ABOVE FIGURES ARE FOR INFORMATIONAL PURPOSES ONLY. PLEASE SEE OTHER PAGES FOR ADDITIONAL IMPORTANT INFORMATION AND DISCLOSURES. PAST PERFORMANCE IS NOT NECESSARILY INDICATIVE OF FUTURE RESULTS. FOREX TRADING IS SPECULATIVE AND INVOLVES A HIGH DEGREE OF RISK. HYPOTHETICAL PERFORMANCE RESULTS HAVE MANY INHERENT LIMITATIONS, SOME OF WHICH ARE DESCRIBED BELOW. NO REPRESENTATION IS BEING MADE THAT ANY ACCOUNT WILL OR IS LIKELY TO ACHIEVE PROFITS OR LOSSES SIMILAR TO THOSE SHOWN. IN FACT, THERE ARE FREQUENTLY SHARP DIFFERENCES BETWEEN HYPOTHETICAL PERFORMANCE RESULTS AND THE ACTUAL RESULTS SUBSEQUENTLY ACHIEVED BY ANY PARTICULAR TRADING PROGRAM.

Performance Since Inception After Fees Compared to Benchmark Indices

208.75% 52.70%

10.62%

5.84%

18.34%

7.22%

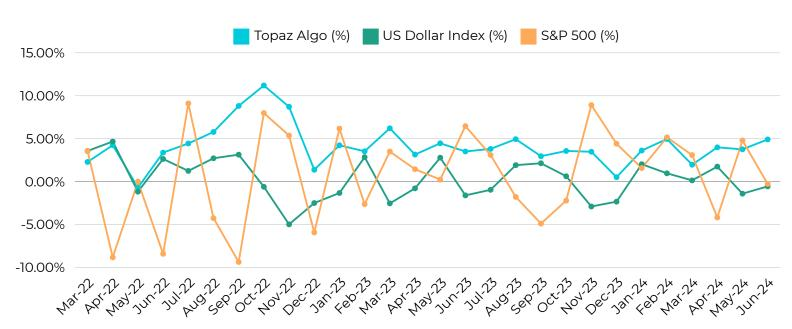
Topaz Algo Growth

Topaz Algo CAGR

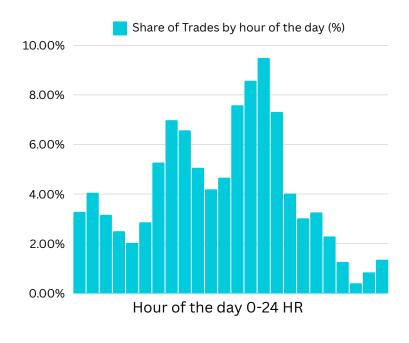
US Dollar Index Growth

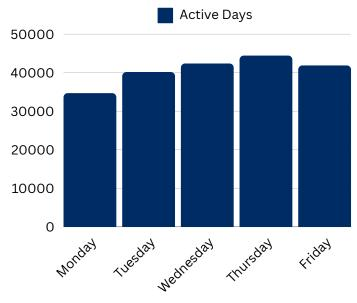
US Dollar Index CAGR:

S&P 500 Growth S&P 500 **CAGR**



Average Monthly Customer Performance Data





205,394

67.02%

102.28 pips

-151.28 pips

Trades

Winning Trades

Avg Winning Trade

Avg Lossing Trade

Disclosures

Topaz Global is a trademark and commercial name used by Topaz Trading Tech Limited, a company regulated by the Financial Conduct Authority (FCA) in the United Kingdom and by the Comisión Nacional del Mercado de Valores (CNMV) in Spain. All strategies available through Topaz Global have independently verified track records, and all investments are protected by industry-leading risk management protocols.

Past performance is not an indicator of future performance. The value of investments can go down as well as up. Profits are not guaranteed, and you may lose part or all of your investment. Currency fluctuations may affect returns.

THANK YOU!

For further inquiries or detailed reports, please contact us at

Website:

www.TopazGlobal.ai

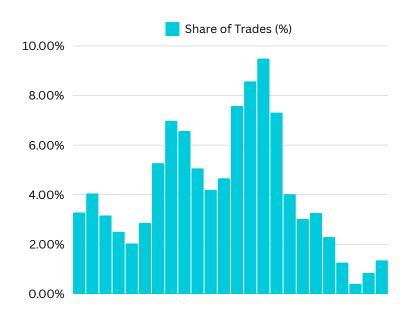
Email address:

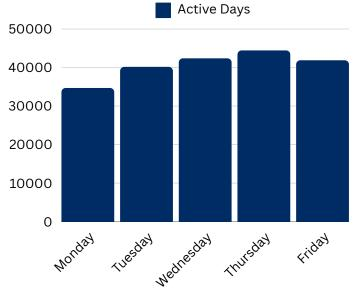
info@topazglobal.ai



www.topazglobal.ai

Average Monthly Customer Performance Data





205,394

Trades

67.02%

Trades

102.28 pips

Avg Winning Trade

-151.28 pips

Avg Lossing Trade